Optimization

ASU Textbook Chapter 9

Tsan-sheng Hsu

tshsu@iis.sinica.edu.tw

http://www.iis.sinica.edu.tw/~tshsu

Introduction

- For some compiler, the intermediate code is a pseudo code of a virtual machine.
 - Interpreter of the virtual machine is invoked to execute the intermediate code.
 - No machine-dependent code generation is needed.
 - Usually with great overhead.
 - Example:
 - ▶ Pascal: P-code for the virtual P machine.
 - ▶ JAVA: Byte code for the virtual JAVA machine.
- Optimization.
 - Machine-dependent issues.
 - Machine-independent issues.

Machine-dependent issues (1/2)

- Input and output formats:
 - The formats of the intermediate code and the target program.
- Memory management:
 - Alignment, indirect addressing, paging, segment, ...
 - Those you learned from your assembly language class.
- Instruction cost:
 - Special machine instructions to speed up execution.
 - Example:
 - ▶ Increment by 1.
 - ▶ Multiplying or dividing by 2.
 - ▶ Bit-wise manipulation.
 - > Operators applied on a block of memory space.
 - Pick a fastest instruction combination for a certain target machine.

Machine-dependent issues (2/2)

Register allocation:

- C language allows the user to management a pool of registers.
- Some language leaves the task to compiler.
- Idea: save mostly used intermediate result in a register. However, finding an optimal solution for using a limited set of registers is NP-hard.
- Example:

Heuristic solutions: similar to the ones used for the swapping problem.

Machine-independent issues

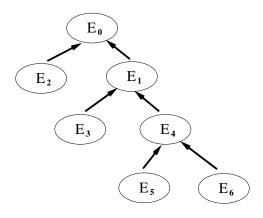
- Dependence graphs.
- Basic blocks and flow graphs.
- Structure-preserving transformations.
- Algebraic transformations.
- Peephole optimization.

Dependence graphs

Issues:

- In an expression, assume its dependence graph is given.
- We can evaluate this expression using any topological ordering.
- There are many legal topological orderings.
- Pick one to increase its efficiency.

Example:



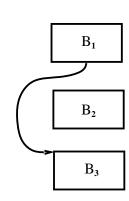
order#1	reg#	order#2	regŧ
E2	1	E6	1
E3	2	E5	2
E5	3	E4	1
E6	4	E3	2
E4	3	E1	1
E1	2	E2	2
EO	1	EO	1

- On a machine with only 2 free registers, some of the intermediate results in order#1 must be stored in the temporary space.
 - STORE/LOAD takes time.

Basic blocks and flow graphs

- Assumption: the input is an intermediate code program.
- Basic block: a sequence of intermediate code such that
 - Jump statements, if any, are at the end of the sequence.
 - Codes in other basic block can only jump to the beginning of this sequence, but not in the middle.
 - Example:
 - $t_1 := a * a$
 - $t_2 := a * b$
 - $t_3 := 2 * t_2$
 - goto outter

represent the program using a flow chart-like graph Flow graph: where nodes are basic blocks and edges are flow of control.



How to find basic blocks

- How to find leaders, which are the first statements of basic blocks.
 - The first statement of a program is a leader.
 - For all conditional and unconditional goto:
 - ▶ Its target is a leader.
 - ▶ Its next statement is also a leader.
- Using leaders to partition the program into basic blocks.
- Ideas for optimization:
 - Two basic blocks are equivalent if they compute the same expressions.
 - Use transformation techniques below to perform machine-independent optimization.

Finding basic blocks — examples

Example: Three-address code for computing the dot product of two vectors a and b.

```
    prod := 0
    i := 1
    loop: t_1 := 4 * i
    loop: t_1 := 4 * i
    t<sub>2</sub> := a[t<sub>1</sub>]
    t<sub>3</sub> := 4 * i
    t<sub>4</sub> := b[t<sub>3</sub>]
    t<sub>5</sub> := t<sub>2</sub> * t<sub>4</sub>
    t<sub>6</sub> := prod + t<sub>5</sub>
    prod := t<sub>6</sub>
    t<sub>7</sub> := i + 1
    i := t<sub>7</sub>
    if i \le 20 goto loop
    · · ·
```

There are three blocks in the above example.

DAG representation of a basic block

Inside a basic block:

- Expressions can be expressed using a DAG that is similar to the idea of a dependence graph.
- Graph might not be connected.

Example:

(1)
$$t_1 := 4 * i$$

(2)
$$t_2 := a[t_1]$$

(3)
$$t_3 := 4 * i$$

(4)
$$t_4 := b[t_3]$$

(5)
$$t_5 := t_2 * t_4$$

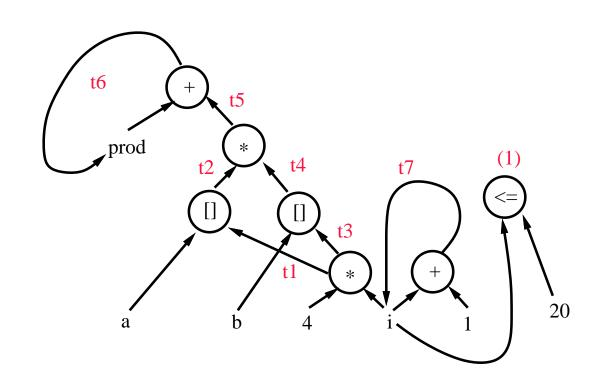
(6)
$$t_6 := prod + t_5$$

(7)
$$prod := t_6$$

(8)
$$t_7 := i + 1$$

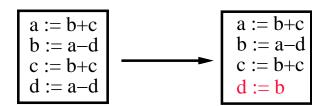
(9)
$$i := t_7$$

(10) if
$$i \le 20$$
 goto (1)



Structure-preserving transformations

 Techniques: using the information contained in the flow graph and DAG representation of basic blocks to do optimization.



- Common sub-expression elimination.
- Dead-code elimination: remove unreachable codes.
- Renaming temporary variables: better usage of registers and avoiding using unneeded temporary variables.
- Interchange of two independent adjacent statements, which might be useful in discovering the above three transformations.
 - \triangleright Same expressions that are too far away to store E_1 into a register.

```
t1 := E1
t2 := const
...
tn := E1
```

▶ The order of dependence cannot be altered after the exchange.

Algebraic transformations

Algebraic identities:

- x + 0 == 0 + x == x
- x 0 == x
- x * 1 == 1 * x == x
- x/1 == x

Reduction in strength:

- $x^2 == x * x$
- 2.0 * x == x + x
- x/2 == x * 0.5

Constant folding:

- 2*3.14 == 6.28
- Standard representation for subexpression by commutativity and associativity:
 - n * m == m * n.
 - b < a == a > b.

Peephole optimization (1/2)

Idea:

- Statement by statement translation might generate redundant codes.
- Locally improve the target code performance by examine a short sequence of target instructions (called a peephole) and do optimization on this sequence.
- Complexity depends on the "window size".
- Techniques: remove redundant codes.
 - Redundant loads and stores.
 - \triangleright **MOV** R_0, a
 - \triangleright **MOV** a, R_0
 - Unreachable codes.
 - ▶ An unlabeled instruction immediately following an unconditional jump may be removed.
 - ▶ If statements based on constants: If debug then · · · .

Peephole optimization (2/2)

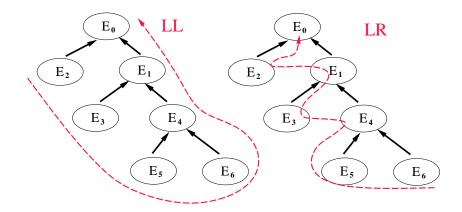
More techniques:

Flow of control optimization:

- Algebraic simplification.
- Use of special machine idioms.
- Better usage of registers.
- Loop unwrapping.

Correctness after optimization

When side effects are expected, different evaluation orders may produce different results for expressions.



- Assume E_5 is a procedure call with the side effect of changing some values in E_6 .
- ullet LL and LR parsing produce different results.
- Watch out precisions when doing algebraic simplification.
 - if (x = 321.00000123456789 321.00000123456788) > 0 then \cdots
- Need to make sure code before and after optimization produce the same result.
- Complications arise when debugger is also involved.